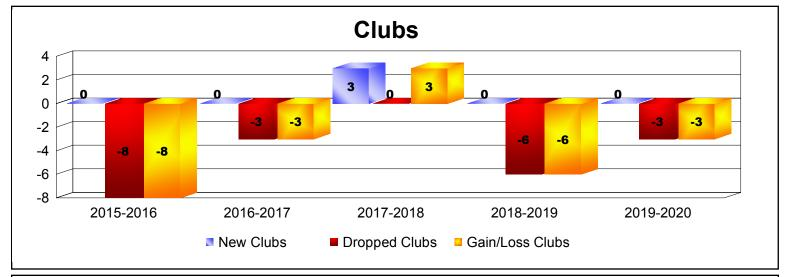
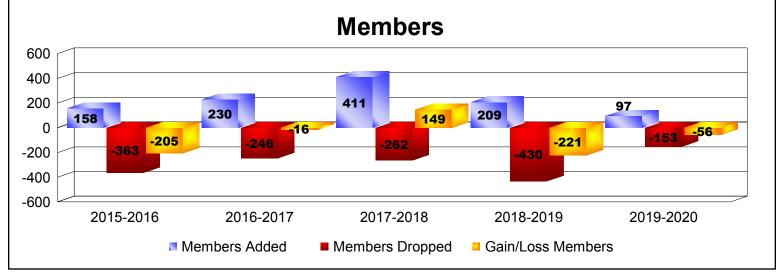
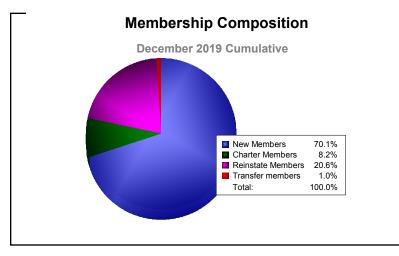
District LC 12

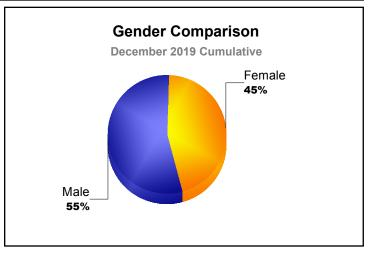
As of December 2019 Cumulative

Year	New Clubs	Dropped Clubs	Gain/ Loss Clubs	New Members	Charter Members	Reinstate Members	Transfer Members	Total Member Added	Total Members Dropped	Gain/ Loss Members
2015-2016	0	-8	-8	144	3	3	8	158	-363	-205
2016-2017	0	-3	-3	190	8	30	2	230	-246	-16
2017-2018	3	0	3	303	72	27	9	411	-262	149
2018-2019	0	-6	-6	150	23	20	16	209	-430	-221
2019-2020	0	-3	-3	68	8	20	1	97	-153	-56
Average	1	-4	-3	171	23	20	7	221	-291	-70









MBR0065 Page 1 of 1 1/6/2020 4:33:39AM